

# HMW13 Mount

Light Duty, Wall Mount, Enclosure

## PRODUCT FEATURES

- . Light duty wall mount
- . Die cast and aluminum
- . Adjustable head for mechanical positioning of the enclosure
- . Cable feedthrough hole conceals wiring
- . 360° pan rotation, Tilt angle ( up or down )
- . Maximum load 20 lb ( 9.0kg )



The HMW13 is light duty wall mount designed for use with enclosure.

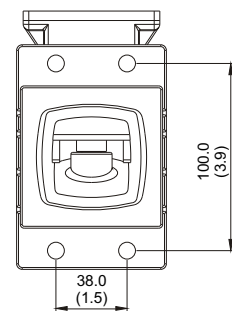
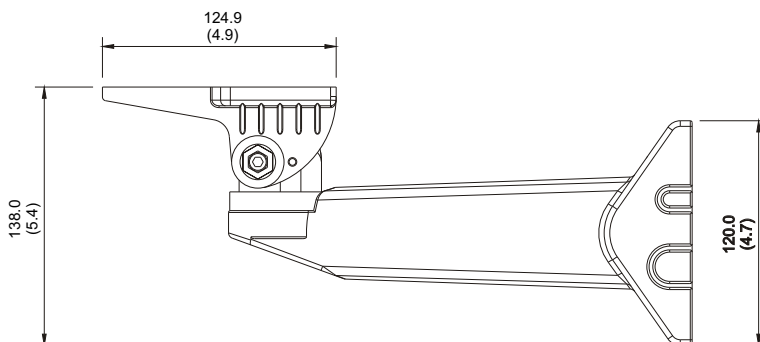
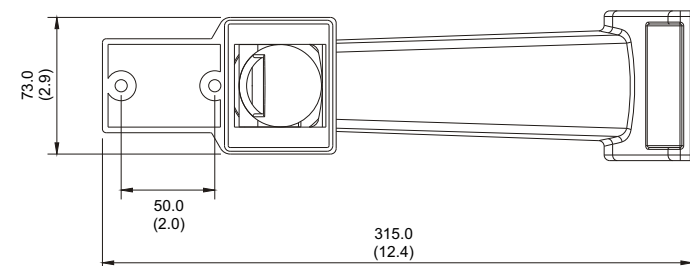
The HMW13 has an adjustable head for precise mechanical positioning of the camera or enclosure.

This mount is for use in wall mounting applications and is capable of supporting loads up to 20 lb ( 9.0kg ).

## SPECIFICATION

### GENERAL

Pan adjustment	Unlimited 360°	
Tilt adjustment	75° ( up )	
Enclosure mounting	Two (2) 1 / 4" -20 x .315 hex head machine screw (supplied)	
Construction	Die cast and aluminum	
Finish	Light-gray polyester powder coat	
Maximum load	20 lb ( 9.0kg )	
Dimension	See dimensional outline	
Weight	Unit	Shipping
	1.32 lb (0.6 Kg)	1.98 lb (0.9Kg)



Unit: mm(inch)